

WHITECLIFFE ELECTRICAL www.wced.co.uk

Single Module A Type BI-Directional RCBO

Description

The WRB1 Range RCBO from W brand with A&AC Type RCD protection in one. RCBOs provide residual and overload protection in one neat device. They can detect & respond as for type AC, PLUS pulsating DC components. Ideal for Domestic and Commercial applications.

Switched Live and Neutral

The WRB Range RCBOs with switched neutral built in as standard will fully isolate a faulty or damaged circuit by disconnecting live and neutral conductors. They offers the most comprehensive circuit protection available.

Using the WRB range rcbos will guarantee that healthy circuits remain in service and that only a faulty circuit is switched off. This avoids danger and prevents inconvenience in the event of a fault. They have switched neutral build in as standard, live and neutral conductors do not have to be disconnected for insulation resistance testing. This saves time and money.

BI-Connect terminal

Bi-connect terminal enable supply from either cables/ Pin busbar in the cage or fork busbars in the slot; allowing full connection capacity

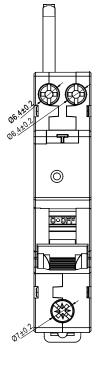
BI-Directional

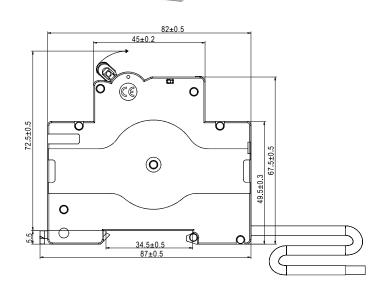
WRB1 RCBO is designed for bi-directional use in PV and EV systems

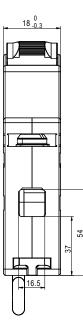
This device marked with "in", "out", "load", and arrows indicating the direction of power flow where it is unacceptable to connect any power supply to the load and out terminals.

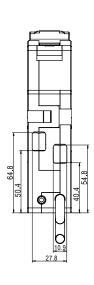


Part No	Description
WRB106B-030	A Type Single Module 1P+N 6Amp B Curve 30mA High Immunity RCBO
WRB110B-030	A Type Single Module 1P+N 10Amps B Curve 30mA High Immunity RCBO
WRB116B-030	A Type Single Module 1P+N 16Amps B Curve 30mA High Immunity RCBO
WRB120B-030	A Type Single Module 1P+N 20Amps B Curve 30mA High Immunity RCBO
WRB125B-030	A Type Single Module 1P+N 25Amps B Curve 30mA High Immunity RCBO
WRB132B-030	A Type Single Module 1P+N 32Amps B Curve 30mA High Immunity RCBO
WRB140B-030	A Type Single Module 1P+N 40Amps B Curve 30mA High Immunity RCBO
WRB106C-030	A Type Single Module 1P+N 6Amp C Curve 30mA High Immunity RCBO
WRB110C-030	A Type Single Module 1P+N 10Amps C Curve 30mA High Immunity RCBO
WRB116C-030	A Type Single Module 1P+N 16Amps C Curve 30mA High Immunity RCBO
WRB120C-030	A Type Single Module 1P+N 20Amps C Curve 30mA High Immunity RCBO
WRB125C-030	A Type Single Module 1P+N 25Amps C Curve 30mA High Immunity RCBO
WRB132C-030	A Type Single Module 1P+N 32Amps C Curve 30mA High Immunity RCBO
WRB140C-030	A Type Single Module 1P+N 40Amps C Curve 30mA High Immunity RCBO









WHITECLIFFE ELECTRICAL

www.wced.co.uk

Tel 0161 723 1451

	Standard	IEC61009-1, EN61009-1			
	Rated current In (A)	2,4, 6, 10, 16, 20, 25, 32, 40			
	Туре	Electronic			
	Type (wave form of the earth leakage sensed)	А Туре			
Electrical features	Poles	1P+N(Switched Live and Neutral)			
	Rated voltage Ue(V)	230			
	Rated sensitivity I∆ n	30mA			
	Insulation voltage Ui (V)	500			
	Rated frequency	50/60Hz			
	Rated breaking capacity	6kA			
	Rated residual making and breaking capacity I $ ightarrow$ (A)	3000			
	Rated impulse withstand voltage(1.2/50) Uimp (V)	4000			
	Break time under I∆n (s)	≪0.1			
	Dielectric test voltage at ind. Freq. for 1 min (kV)	2			
	Pollution degree	2			
	Thermo-magnetic release characteristic	B, C			
	Electrical life	2,000			
	Mechanical life	10, 000			
	Contact position indicator	Yes			
Mechanicalfeatures	Protection degree	IP20			
	Reference temperature for setting of thermal element ($^{\circ}\!\!\mathbb{C}$)	30			
	Ambient temperature (with daily average ≤35℃)	-5+40			
	Storage temperation ($^{\circ}$ C)	-25+70			
	Terminal connection type	Cable/U-type busbar/Pin-type busbar			
	Terminal size top for cable	10mm²			
	Terminal size bottom for cable	16mm² / 18-8 AWG			
	Terminal size top/bottom for Busbar	10mm² / 18-8 AWG			
	Tightening torque	2.5 N*m / 22 In-Ibs.			
	Mounting	On DIN rail EN 60715 (35mm)			
	Connection	From bottom			

Temperature derating

The maximum permissible current in a circuit breaker depends on the ambient temperature where the circuit breaker is placed. Ambient temperature is the temperature inside the enclosure or switchboard in which the circuit breakers are installed. The reference temperature is 30° C Ambient temperature: -5° C \sim + 40° C.

Temperature	− 10° C	0°C	10 ℃	20 ℃	30 ℃	40 ℃	50 ℃	60 ℃
Temperature compensation coefficient of rated current	1. 20	1. 15	1. 10	1.05	1.00	0.95	0.90	0.85